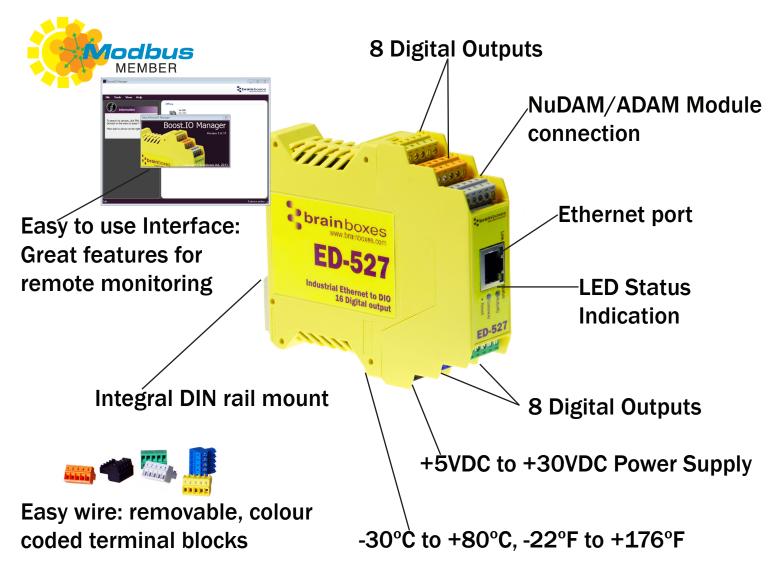


Ethernet to Digital Out ED-527

ED-527 ETHERNET TO Digital IO 16 Outputs

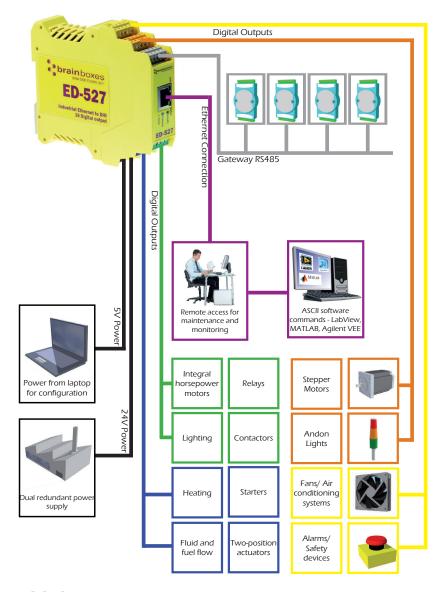
ED-527

- 16 Digital Outputs
- Drives high current and high voltage loads Ideal for inductive, capacitive & resistive loads
- Factory floor process control and automation
- Supports Modbus TCP protocol

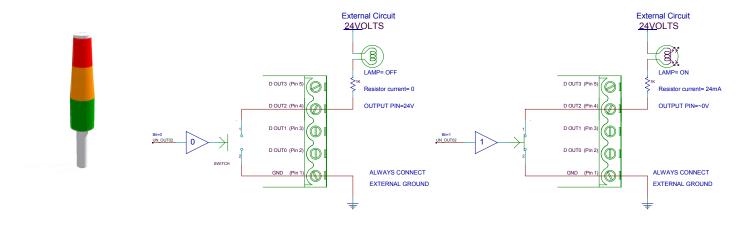




Usage Model for ED-527



Driving an Andon Light



+44(0) 151 220 2500 sales@brainboxes.com www.brainboxes.com



Specification

Output Channels 8 non-isolated output channels

Output Type Current sink to OV (low-side switch, open-drain MOSFET output), allowing loads

at multiple voltages

Maximum output 0.85A on all outputs simultaneously

current (ambient temperature ≤ 70 °C, 1m/s airflow)

0.5A on all outputs simultaneously

ambient temperature 70-80 °C, 1m/s airflow)
Outputs can be paralleled for higher current loads

Maximum output

load Voltage

Protection Intelligent short circuit protection up to 36V

Over-temperature shutdown ESD Protection to 16kV

IP-20 rated non-conducting polyamide case Integrated DIN rail mount with functional earth

36V

connection

Slim shape has a small foot print for when DIN rail space

is a premium

Removable screw terminal blocks make installation easier and quicker

Colour coded blocks and ports prevents incorrect

connection

Numbered Pins simplifies wiring and removes confusion

Screw Terminals 3.5mm pitch, #22 - #14, 0.5mm²-2.5mm² pin power supply

Wire Thickness 0.150 inch, 3.81mm, 20 pins, 12+8 screw terminals, #26 - #16 AWG,

0.14mm²-1.3mm²

Operating Temperature +30°C to +80°C, -22°F to +176°F Storage Temperature -40°C to +85°C, -40°F to +185°F

Ambient Relative Humidity 5 to 95% (non-condensing)

Monitor CPU temperature via the web interface or programmatically using ASCII commands.

Redundant dual power input allows a second power supply to be fitted as a back-up to prevent down time should one power source fail.

Can use a 5 Volt power from any computer USB port via optional accessory cable PW-650 - Useful for configuring the device from a laptop in the field.

Power Consumption 2.5 Watt Max

ED-527 Ethernet 16 DO



Unregulated +5VDC to +30VDC, reverse polarity protection **Power Supply input**

Isolation 1500 VRMS Magnetic isolation from Ethernet

Ethernet Port 1 x RJ45 jack, 10/100Mhz autosensing, crossover auto sensing (Auto

MDIX)

Protection 1,500 Volts magnetic isolation between I/O ports and network

Network Protocols ICMP, IP, TCP, DHCP, Telnet, HTTP Ethernet 10BaseT / 100BaseTX Connection to Network

Webserver Configure IP address, monitor state of I/O lines, set the Watchdog Timers Output

Interface Reset Value, Set Power on digital output value

Programming No device driver needed, just open a TCP connection and send simple ASCII Interface or Modbus commands. Software drivers give local COM Port interface for

communication.

Utility Programs Find device, configure IP address, test communication with console

Industry Standard Modbus TCP Protocol:

Device works as a Modbus TCP server. Modbus TCP can be used on the input and output lines. **Examples include:**

	Modbus access	Supported Modbus	Logical	984 style	IEC 61131
	type	function codes	address	address	address
Set/read digital outputs	Coil	1, 5, 15	0x0000	00001	%MO
Set/read digital outputs	Holding register	3, 6, 16	0x0020	40033	%MW32
Output overload flags	Discrete input	2	0x0400	11025	n/a
Output overload flags	Input register	4	0x0400	31025	n/a

Familiar ASCII Command Protocol:

When not using Modbus the ED range of devices can use the de facto industry standard ASCII command protocol implemented in the popular ADAM/NuDAM/EDAM modules. Examples include:

\$01M	read the name of device address 01
!01ED-588	device 01 replies that its name is ED-588
\$01F	read firmware version number of device address 01
!012.54	firmware version of device 01 is 2.54
@01	read digital input output status of device 01
>1A45	device 01 digital input data= 1A (=00011010) digital output data = 45 (=01000101)
\$012	read configuration of device 01
!01400500	device 01 40=typecode, 05 =gateway RS485 port is at 4800 Baud, 00=No checksum

ED-527 Ethernet 16 DO



COM Port on Windows

On a PC running the Microsoft Windows family of OS's the ED Boost.IO Manager provides a standard COM port interface so enabling thousands of proven legacy

applications to work straight out of the box.

Industry Standard **Packages** The COM port based driver means that ED-xxx devices are completely compatible

with all popular packages such as: LabView, MATLAB, Agilent VEE.

Software

APIs and sample program code for: Microsoft .NET, C#, Visual Basic, C++,

Platforms

JavaScript, PHP, Java, Objective-C

Devices Supported The ED sample codes running on Operating Systems such as Windows XP, Server 2008, Server 2012, Windows 7, Windows 8, and Linux based systems such as Android and Raspberry Pi allow you to run your applications on Servers, Desktops, Laptops, Tablets, Phones or low cost embedded devices, almost any device you

Configuration **Options**

Windows Utility, Web Interface: Boost.IO driver provides familiar Serial COM port

interface

05

Legacy COM porty drivers for: Microsoft Windows 8 32 bit & 64 bit Editions / Compatibility Microsoft Windows 7 32 bit & 64 bit Editions / Windows Server 2008 32 bit &

64 bit Editions / Server 2012/ Windows Server 2008 & Windows Server 2000/ Windows Vista 32 bit & 64 bit Editions / Windows Server 2003 32 bit & 64 bit Editions. TCP and web browser interface for other OS's & Linux, e.g. Android,

Raspberry Pi

Watchdog

On power up all outputs go to user programmable power on known good state

Power up

Watchdog coms link

On loss of communications link all outputs go to a user programmable watchdog

comms known good state.

Watchdog hardware timer

If the firmware does not refresh the watchdog timer within a predetermined interval then all outputs go to a user programmable watchdog hardware good

state

Q-Stop function

When a user programmable input transitions to a preconfigured high or low state

then all outputs go to a user programmable Q-Stop known good state

Industry **Approvals** C-Tick, AEO (C-TPAT), WEEE, RoHS

Microsoft Approvals &

Signed Drivers

Microsoft Certified Gold Partner Windows 8 32 bit & 64 bit Editions Windows 7 32 bit & 64 bit Editions

Windows Server 2008 32 bit & 64 bit Editions Windows Server 2008 & Windows 2000

Windows Vista 32 bit & 64 bit editions

ED-527 Ethernet 16 DO



OEM option Available for bulk buy OEM

Made In Manufactured in the UK by Brainboxes

Customisable Brainboxes operate a 'Perfect Fit Custom Design' policy for volume users. More

info: sales@brainboxes.com

Warranty Lifetime - online registration required

Support Lifetime Web, Email and Phone Support from fully qualified, friendly staff who

work in and alongside the Product Development Team

Packaging Installation CD (with manual, Microsoft signed drivers & utilities), Quick Start

Guide

Device Ethernet 16 DO

Packaged 0.215 kg, 0.47 pounds

Weight

Packaged Dims 235(I) x 170(w) x 62(h) mm, 9.25(I) x 6.69(w) x 2.44(h) inches

GTIN Universal 837324003192

Code













































Optional Accessories



PW-600: Power supply with connectors for UK, USA, EU and AUS mains socket. 'Tails' are suitable for connecting to screw terminal blocks



PW-650: USB connector fits any standard USB port, such as on a laptop or desktop PC, providing 5V power to a prewired screw terminal block useful for when you are configuring your ED device