


# ED-008 Ethernet to Digital I/O

8 Digital I/O Lines

- 8 Digital Ports independently can be In or Out
- 1 Ethernet Port
- User friendly software interface Simple web based configuration, monitoring and control
- Software APIs for VB, C# and more

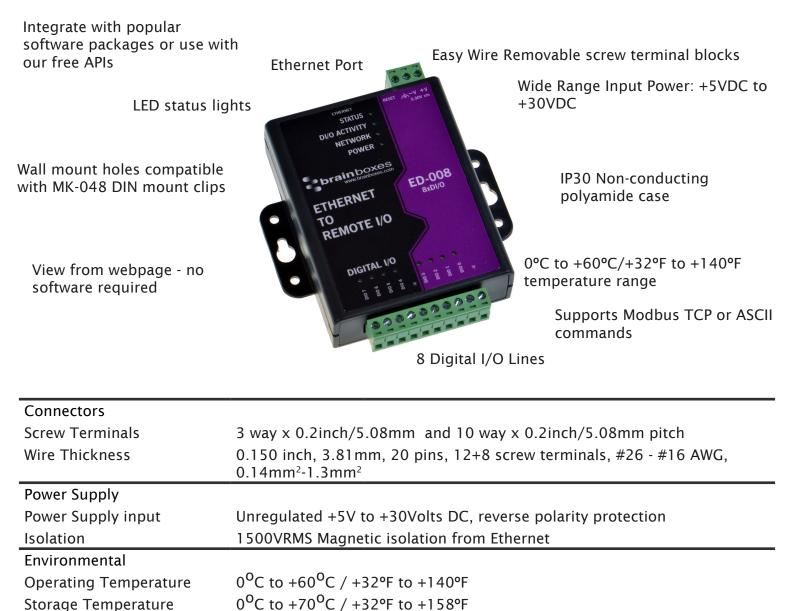






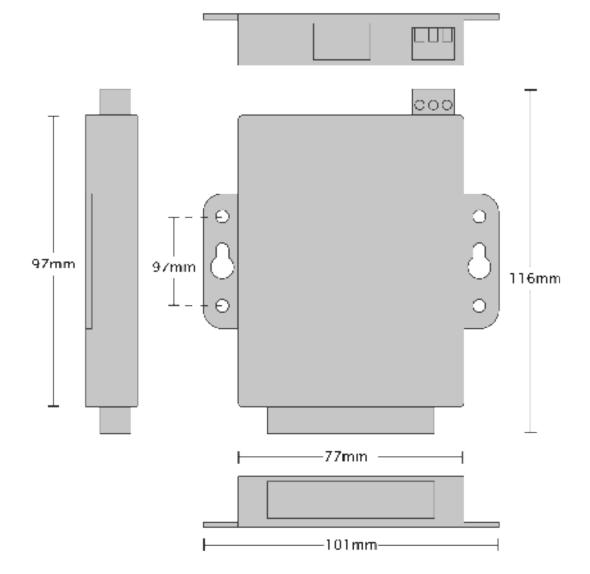


# Drainboxes.comUK +44 (0)151 220 2500 // USA +1 855 958 2502 // JAPAN +81-3-3683-0509<br/>www.brainboxes.com // sales@brainboxes.comED-008Ethernet to Digital I/O



Ambient Relative Humidity	5 to 95% (non-condensing)		
Magjack LED Information			
Link/Activity LED	Solid green	Connection established	
	Flashing Green	Data communication	
Speed LED	Green	100Base-Tx	
	Unlit	10Base-T	
Ethernet			
Ethernet Port	RJ45 jack, 10/100Mhz autosensing, crossover auto sensing (Auto MDIX)		
Protection	1,500 Volts magnetic isolation between ports		
Housing	IP-30 rated non-conducting polyamide case		





Terminal Block Pin Outs

PIN	FUNCTION
1	DIO 7
2	DIO 6
3	DIO5
4	DIO4
5	GND
6	DIO 3
7	DIO 2
8	DIO 1
9	DIO 0
10	GND

#### Ethernet Port Pin Outs

PIN	FUNCTION
1	RD+ / TD+
2	RD- / TD-
3	TD+ / RD+
4	NC
5	NC
6	TD- / RD-
7	NC
8	NC

Power <sup>-</sup>	Ferminal Pin Outs
PIN	FUNCTION
1	+V
2	-V
3	Functional Earth

## Lifetime Warranty and Support:

We can help with every aspect of your project, from getting you up and running to custom application.

ED-008	Ethernet to Digital I/O		
Digital Channels - 8 Ports in	dividually selectable as Inputs or Outputs		
Inputs			
NPN/PNP	Individually jumper selectable pull up for NPN, active low, type sensors and pull down for PNP, active high, type sensors		
Logic Level 0:	-30V to +1V		
Logic Level 1:	+2V to +30V		
Latched Inputs:	Triggered by user programmable positive or negative edges, stays true until acknowledged		
Counter Inputs:	User programmable- counts positive or negative transitions 0-65335		
Outputs			
Maximum output current	Sinks up to 0.85 Amp per pin, 30V max load Max combined load 3.4 Amps per ED device		
Characteristic:	Open drain output, protected MosFET intelligent short circuit protection up to 36V		
Maximum output load	Over temperature shutdown :175°C typical 150°C min 30V		
Voltage			
ESD Production	16kV		
Quick-Stop function	When a user programmable input transitions to a preconfigured high or low state then all outputs go to a user programmable known good state		

Serial Port - No Serial Port on this device, see ED-004 or ED-204

brainboxes www.brainboxes.com

Power Supply	
Power Supply input	Unregulated +5V to +30Volts DC, reverse polarity protection
Isolation	1500VRMS Magnetic isolation from Ethernet
Power Consumption	2.5 Watts Max : 220 mAmps@+5VDC/36mAmps@+30VDC

## Software

brainboxes

www.brainboxes.com

OS CompatibilityBrainboxes' software provides a TCP or Serial COM port interface. All<br/>software versions and updates available to download from our website.MicrosoftLegacy COM port drivers for Microsoft OS up to latest Windows 10OtherTCP and web browser interface for other OSs & Linux, e.g. Android,<br/>Raspberry Pi



Boost.IO Manager	Lets you find, install and upgrade devices	
Industry Standard Packages	The COM port based driver means devices are compatible with popular packages such as: LabView, MATLAB, Agilent VEE. So you can continue to get value from your existing development and process control system.	
Software Platforms	APIs and sample program code for: Microsoft .NET, C#, Visual Basic, C++, JavaScript, PHP, Java, Objective-C, Python and more - www.brainboxes.com	



## Modbus

Device works as a Modbus TCP server. Modbus TCP can be used on the input and output lines.

	Modbus access type	Supported Modbus function codes	Logical address	984 style address	IEC 61131 address
Read DI counter values	Holding register	3	0x0000	40001	%MW0
Clear DI counters	Coil	5, 15	0x0200	00513	%M512
Set/read digital outputs	Coil	1, 5, 15	0x0000	00001	%M0

## ASCII

The ED device's webpage has an interactive ASCII console where any command can be entered and it is immediately executed showing the device's response.

\$01M	read the name of device address 01
!01ED-588	device 01 replies that its name is ED-588
\$01F	read firmware version number of device address 01
!012.54	firmware version of device 01 is 2.54

Full command tables can be found in the device manual











ED-008	Ethernet to Digital I/O	
Packaging Information		
Packaging	Installation CD including manual, Microsoft signed drivers & utilities, Quick Start Guide Device	
Packaged Weight	0.223 kg, 7.87 ounces	
Packaged Dims	160x135x49 mm, 6.3x5.3x1.9 inches	
GTIN Universal Code	837324009811	
Approvals		
Industry Approvals	Microsoft Certified Gold Partner, WEEE, RoHS, AEO (C-TPAT), CE	
Product Support		
Warranty	Lifetime - online registration required	
Support	Lifetime Web, Email and Phone Support from fully qualified, friendly staff who work in and alongside the Product Development Team	
Additional Information		
OEM option	Available for bulk buy OEM	
Made In	Manufactured in the UK by Brainboxes Winner 2005 European Electronics Industry Awards 'Manufacturer of the Year'	
Customisable	Brainboxes operate a 'Perfect Fit Custom Design' policy for volume users. More info:sales@brainboxes.com	



PW-600 Power supply with connectors for UK, USA, EU and AUS mains socket. 'Tails' are suitable for connecting to screw terminal blocks.



MK-048 DIN Rail Mounting Kit Enables device to be clipped onto a DIN rail.

